

RESULTS

JAN | MAR 2022

• • • Disclaimer

This document and any related conference call or webcast (including any related Q&A session) may contain forward-looking statements and information (hereinafter, the "Statements") relating to the Telefónica Group (hereinafter, the "Company" or "Telefónica"). These Statements may include financial forecasts and estimates or statements regarding plans, objectives and expectations regarding matters, such as the customer base and its evolution, growth of the different business lines and of the global business, market share, possible acquisitions, divestitures or other transactions, the outcome of recently completed transactions, the Company's results and other aspects related to the activity and situation of the Company.

The Statements can be identified, in certain cases, through the use of words such as "forecast", "expectation", "anticipation", "aspiration", "purpose", "belief" "may", "will", "would", "could", "plan", "project" or similar expressions or variations of such expressions. These Statements reflect the current views of Telefónica with respect to future events, do not represent, by their own nature, any guarantee of future fulfilment, and are subject to risks and uncertainties that could cause the final developments and results to materially differ from those expressed or implied by such Statements. These risks and uncertainties include those identified in the documents containing more comprehensive information filed by Telefónica with the different supervisory authorities of the securities markets in which its shares are listed and, in particular, the Spanish National Securities Market Commission (CNMV) and the U.S. Securities and Exchange Commission (SEC).

Except as required by applicable law, Telefónica does not assume any obligation to publicly update the Statements to adapt them to events or circumstances taking place after the date hereof, including changes in the Company's business, changes in its business development strategy or any other circumstances.

This document and any related conference call or webcast (including any related Q&A session) may contain summarised, non-audited or non-IFRS financial information (including information referred to as "organic"). Such information may not be prepared in accordance with the financial reporting requirements established by the SEC, is presented for supplemental informational purposes only and should not be considered a substitute for audited financial information presented in accordance with IFRS. The Company's non-IFRS financial measures may differ from similarly-titled measures used by other companies. In addition, there are material limitations associated with the use of non-IFRS financial measures since they exclude significant expenses and income that are recorded in the Company's financial statements. Information related to Alternative Performance Measures (APM) used in this presentation are included in Telefónica's consolidated financial statements and consolidated management report for the year 2021 submitted to the CNMV, in Note 2, page 14 of the .pdf filed. Recipients of this document are invited to read it.

Neither this document nor any related conference call or webcast (including any related Q&A session) nor any of their contents constitute an offer to purchase, sale or exchange any security, or a recommendation or advice regarding any security.

This document and any related conference call or webcast (including any related Q&A session) may include data or references to data provided by third parties. Neither Telefónica, nor any of its administrators, directors or employees, either explicitly or implicitly, guarantees that these contents are exact, accurate, comprehensive or complete, nor are they obliged to keep them updated, nor to correct them in the case that any deficiency, error or omission were to be detected. Moreover, in reproducing these contents by any means, Telefónica may introduce any changes it deems suitable, may omit partially or completely any of the elements of this document, and in case of any deviation between such a version and this one, Telefónica assumes no liability for any discrepancy.

Q1 22 Results

Mr. Ángel Vilá

Strategy execution whilst delivering growth



Another quarter of sustainable revenue growth...

...allowing to manage inflationary pressures at a time of currency support

New operating model adding efficiencies



- New miMovistar offer launched to accelerate B2C growth; DAZN agreement in Spain allows for 15% La Liga net cost deflation
- Brazil service revenue growth accelerates, reduced legacy exposure, Oi deal a game-changer
- Synergies starting to kick-off in VMO2; gigabit leadership
- Germany network quality consolidated, CapEx peak passed, growth and profitability momentum



- T. Infra, ongoing conversations with investors for Spain & UK fiberco vehicles
- T. Tech completing build-up of a fastgrowing business, acquisition of BE-terna in DACH market
- In-market consolidation prospects in Spain
- **T. Hispam**, higher profitability, reduced capital employed, more optionality

Sustained growth momentum delivers strong start to the year

Revenue

y-o-y organic

+3.2%

Steady growth
Resilient across all business lines

OIBDA

y-o-y organic

+2.1%

Accelerating growth Stable OIBDA margin

CapEx/Sales

organic

12.0%

CapEx prioritisation Investing in growth **FCF**

€513m

Net debt €27.5bn Solid balance sheet



Growth across the board

- Proven pricing power in most markets, protecting value
- B2B continues to thrive; digitalisation paying off
- OIBDA growth accelerates despite inflation



Strong FCF (up €480m vs Q1 21)



FX tailwinds



Strong commercial KPIs in key assets: fibre +20%; contract +5% y-o-y

Increasing relevance of digital care; better productivity and UX

Key financial metrics

	Q1 2	22
€ in millions	Reported + 50% VMO2 JV	Organic y-o-y
Revenue	10,883	3.2%
OIBDA	3,753	2.1%
OIBDA-CapEx (ex-spectrum)	2,435	6.4%

	Q1 22	
€ in millions	Reported	Reported y-o-y
Revenue	9,410	(9.0%)
OIBDA	3,199	(6.4%)
OIBDA Underlying	3,071	(12.1%)
Net Income	706	(20.3%)
FCF (incl. leases principal payments)	513	n.s.
Net Financial Debt ex-leases	27,453	(23.3%)

Positive FX impact FCF €53m, Debt -€1.3bn		Changes to the perimeter (VMO2, TLXS towers, C. Rica, El Salvador)	
€ (m)	Q1 22	€ (m)	Q1 22
Revenue	242	Revenue	(1,592)
OIBDA	95	OIBDA	(588)

A stronger Telefonica for uncertain times, beating rising inflation

T. Tech increased contribution to revenue growth (+80.6% y-o-y)

T. Infra; growing base of inflation-beating asset class



+6.5%

+1.8%

Germany

Reported y-o-y	Q4 21	Q1 22	
CPI (avg.)	5.5%	6.1%	
Revenue	+1.6%	+5.2%	
OIBDA	(1.2%)	+9.6%	

Hispam

Reported y-o-y	Q4 21	Q1 22
CPI (avg.)	4.5%	5.4%
Revenue	+18.2%	+9.7%
OIBDA	+12.3%	+6.7%

Revenue and OIBDA adjusted for organic criteria ex FX related impacts

 Reported y-o-y
 Q4 21
 Q1 22

 CPI (avg.)
 5.8%
 7.9%

 Revenue
 +0.5%
 +0.9%

 OIBDA
 (3.4%)
 (4.9%)

OIBDA excludes restructuring

Spain

Second Property Brown Street

Reported y-o-y	Q4 21	Q1 22	
CPI (avg.)	10.5%	10.7%	
Revenue	+3.1%	+18.1%	
OIBDA	+1.2%	+14.6%	
	T		

Dealing with inflation, pressure to ease

Operating in high-inflation markets for decades
Inflation protected revenue, adding growing businesses
More efficient employee cost base (14% of revenue)
CapEx benchmark up to 15% of revenues
Triggering efficiencies, peak pressure seen in Q1



OIBDA

Well on track for 2022 guidance

2022 guidance

organic and including 50% of the JV in 2022 and 2021

Targets	2021 Base	2022	Q1 22
Revenue	€42,452m	"Low single digit growth"	3.2%
OIBDA	€14,127m	"Low single digit growth"	2.1%
CapEx/Sales (ex spectrum)	14.7%	Up to 15%	12.0%

Shareholder remuneration

2022 Dividend	€0.30/share	
Interim Dec-22	€0.15/sh. (cash)	
Final Jun-23	€0.15/sh. (cash)	

2022 calendar payments

Jun/22 €0.15/sh.; voluntary scrip Dec/22 €0.15/sh.; cash

2.41% treasury stock cancelled

Progress towards ambitious sustainability goals

Environmental



Net-zero by 2040; Zero-waste by 2030; Avoid 12m tCO² emissions p.a. for customers by 2025

Reducing our carbon footprint:

- Telefónica Forest to absorb ~3,000 tCO₂
- Distributed generation; 23 plants now open (80 planned) in Brazil

Promoting the Circular Economy:

Roadmap launched for zero-waste target

Helping our stakeholders to decarbonise:

- Eco Rating (B2C) launched across all markets
- CDP 2021 Supplier Engagement Rating Leaderboard (TEF + VIVO)

Social



90-97% MBB rural coverage by 2024[†]; 33% female executives by 2024; Eliminate pay gap by 2050

Connecting the unconnected:

- Continue to deploy FTTH to reach underserved areas
- 1st time mobile coverage to 32 localities (ARG)
- 5G: towns of <3,000 inhabitants after 700MHz switch-on (Spain)

Committed to retaining and attracting talent:

- Equality Plans (Spain): equal opportunities & pay
- Workforce Disclosure Index (WDI): Only telco receiving special mention across all categories

Governance



>€10bn sustainable financing; Zero-tolerance of corruption; Parity in main governing bodies by 2030

Increasing sustainability-linked financing:

KPI-Linked Loan to Movistar Colombia

Highest standards of corporate governance:

 VMO2; equal gender and 25% ethnic background on leadership team by 2027

Leader in transparency:

 2nd in IBEX-35; Transparency International (Integrity, Compliance and Human Rights)









































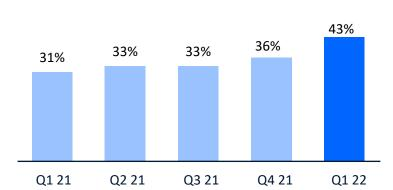




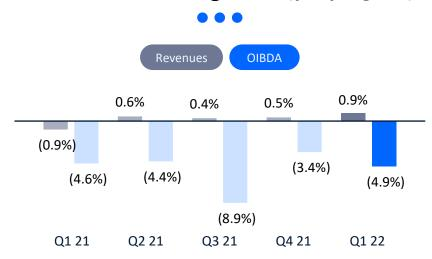
Convergent KPIs



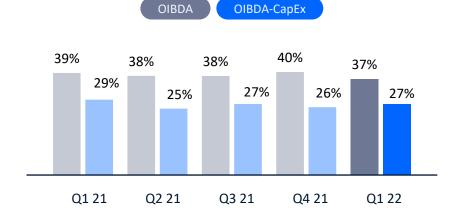
NPS



Revenue & OIBDA growth (y-o-y organic)



Margins (organic)



Revenue growth acceleration



Convergent ARPU y-o-y growth, lowest churn in 5 years, record high NPS

Double digit y-o-y growth in IT revenues

Redundancy plan executed. La Liga renewed with 15% net deflation

New miMovistar convergent portfolio, simple and flexible to easily integrate new home services

Prospects for in-market consolidation









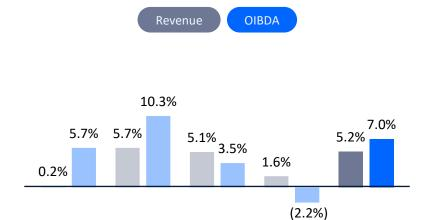
Mobile accesses (m)



Postpay net adds (k)



Revenue & OIBDA organic growth



Margins (organic)

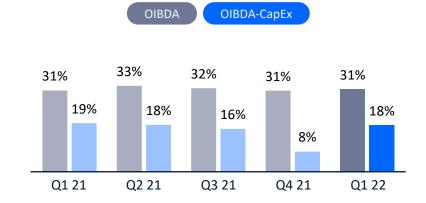
Q3 21

Q4 21

Q1 22

Q1 21

Q2 21



Delivering sustained operational and financial momentum



Contract net adds +30% y-o-y

Network parity

Strong revenue & OIBDA growth

2022 guidance reiterated





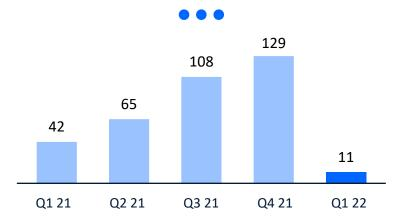
Virgin Media O2



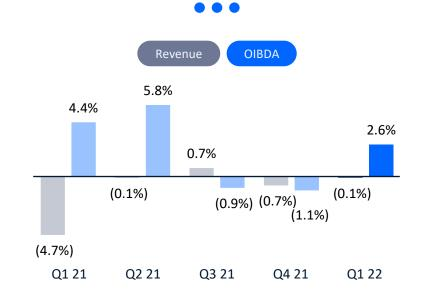
Lightning build (k)



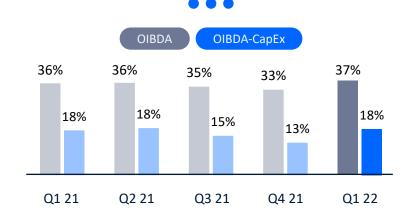
Postpay net adds (k)



Revenue & OIBDA growth (y-o-y organic)



Margins (organic)



Focus on innovation, network investment and synergy realisation



Implemented price rises

5G in 400 towns & cities

Gigabit leader

Stable revenue, OIBDA growth

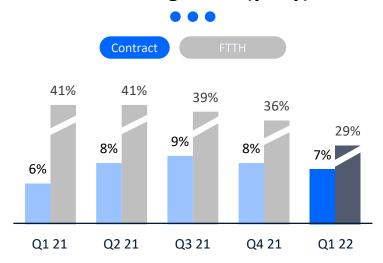
2022 guidance reiterated



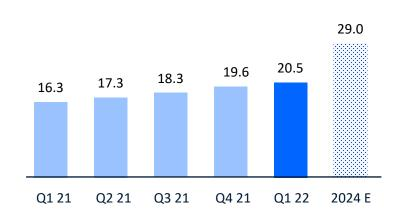




Accesses growth (y-o-y)



FTTH Premises passed (m)



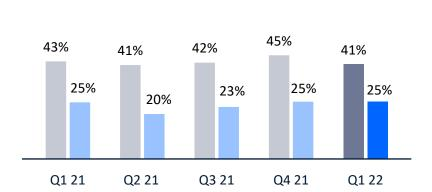
Revenue & OIBDA growth (y-o-y organic)



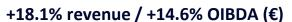
Margins (organic)

OIBDA

OIBDA-CapEx



Strong reported growth at stable CF margins



Stable OIBDA-CapEx margin at 25%

Average Mb/s speed +57% y-o-y

Progress in offering best digital solutions

Closed Oi mobile assets acquisition



Oi mobile assets acquisition completed



Acquired Oi mobile assets for a total price of ~€1.0bn (R\$5.4Bn) -including earn out-



43 MHz in 1,800 MHz, 2,100 MHz and 900 MHz with nationwide coverage



12.5m accesses (37% contract; 63% prepaid)



2.7k sites



~€1.0bn synergies NPV (R\$5.4Bn), mainly network and commercial costs & CapEx; not including potential revenue synergies



In March 2022, Vivo's portion of Oi's assets generated **~€23m of monthly net revenues and we expect OIBDA and OIBDA-CapEx margin above 70%,** considering synergies running-rate

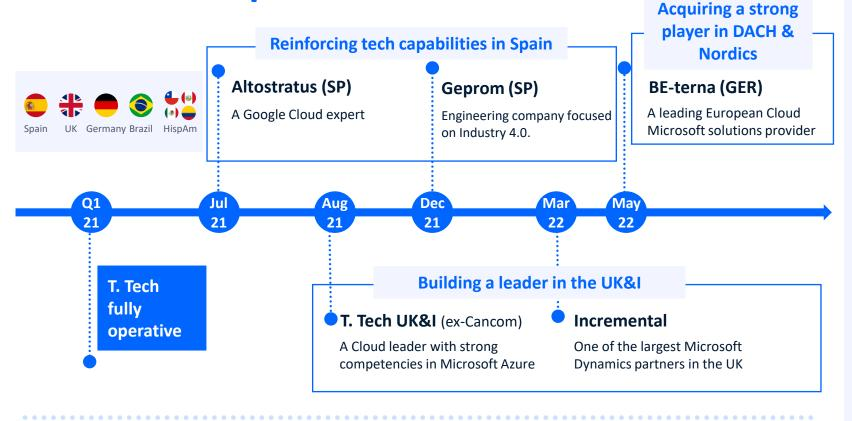


Reaffirming Vivo as LatAm's largest mobile customer base: 38% mobile M.S; 40% contract M.S.



Consolidating Vivo's leadership in quality of service whilst allowing Vivo to reduce CapEx intensity

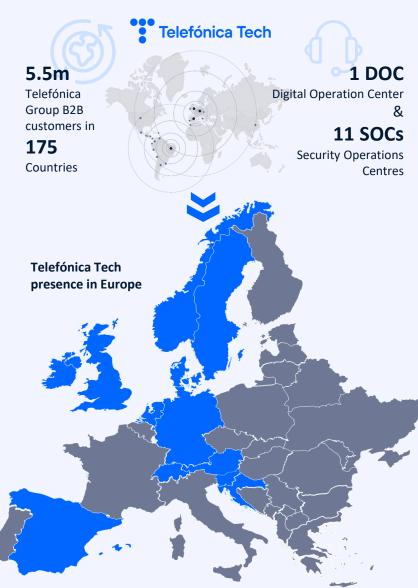
Tech build-up



Revenue Mix (Q1 22)



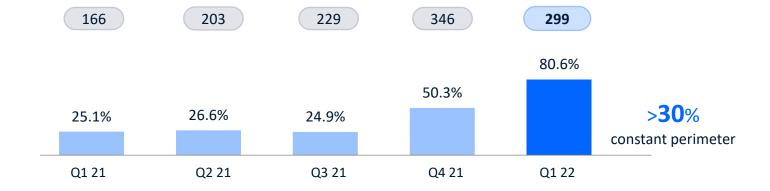
Outstanding Global Capabilities



Tech, outperforming its market

T. Tech Revenue

(€ in mill; y-o-y)



T. Cloud & Cyber Tech

- Cyber performance above expectations
- Strengthened partner ecosystem: AWS (Premier Consulting Partner),
 Oracle (PaaS), ZscalerTM (Security Edge)
- Enhanced SMB portfolio (Microsoft Teams Essentials)
- Leader by IDC "Managed Security Services vendors in Europe"

T. IoT & Big Data Tech

- All services' revenue (IoT connectivity, IoT & Big Data Solutions) growing at double-digit
- Accelerating business solutions: Industry 4.0, Utilities, E-Cars...
- Leading showcases at MWC 22
- Leader by Gartner® Magic Quadrant™ for Managed IoT Connectivity Services, Worldwide for the 8Th time

Infra, driving value creation



- 50% Allianz / 50% TEF (40% T. Infra / 10% T.DE)
- Accelerated rollout & commercials Signed MOUs; c.250k PPs
- Target: >2m PPs in 6yrs



- 50% CDPQ / 50% TEF (25% T. Infra / 25% T.BR)
- 2.2m PPs deployed as of Mar-22 (1.8m brownfield)
- Target >6.0m PPs in 4yrs



- 60% KKR/ 40% TEF (40% T.CHI)
- Accelerated deployment c.200 k additional PPs in Q1
- Target: 3.5m PPs by 22E (2m brownfield)



- 60% KKR/ 40% TEF (40% T.COL)
- Regulatory approval in Q1 22
- Target: c.4.3m PPs in 3yrs (1.2m brownfield)

New Fibre JVs Processes



UK

50% Investor / 50% TEF - LG

7m greenfield PPs by 2027

Discussions with potential partners underway



Spain

45% Investor / 55% TEF

~5m PPs brownfield + greenfield

Lower density rural areas

Initiated discussions with investors

Critical Infrastructure

Telxius - Subsea Cable (70% T. Infra)

State of the art and extensive network

Tier 1 status

Profitability and high cash conversion

Good commercial traction, high single-digit growth in reported y-o-y OIBDA¹

Nabiax - Data Centres (20% T. Infra)²

14 DCs (39 MWs) in 7 countries

Q1: expansion of its Campuses in Madrid

¹ Constant perimeter, excluding tower business

² 2nd tranche of the transaction closing in Q2 22

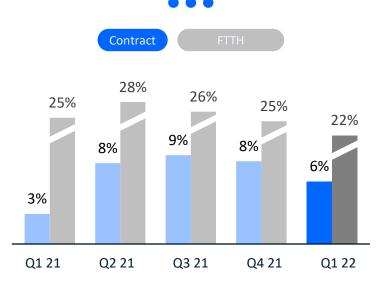
Q1 22 Results

Mrs. Laura Abasolo

CFCO & Head of T. Hispam

• • • Hispam


Accesses Growth (y-o-y)

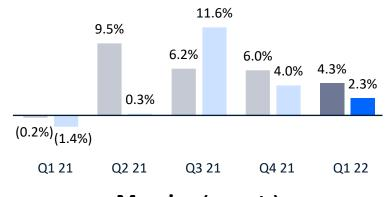


FTTH & Cable Premises passed (m)

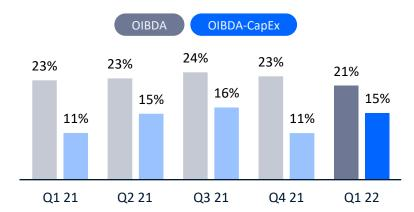


Revenue & OIBDA growth (y-o-y organic)





Margins (organic)



Growing while improving cash margins



Revs +9.7% & OIBDA +6.7% (€)(1)

4.4m FTTH connections (+22% y-o-y) on new CapEx models

Revenues growing in all countries



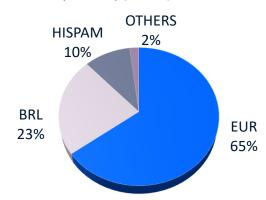
Strong Balance Sheet, prudent management

Debt Portfolio de-risked & well positioned



Closer FX alignment debt & FX exposure

Net Financial Debt Plus Leases by Currency (Mar-22)



Robust liquidity

Cash

position



Undrawn credit

lines & synd.

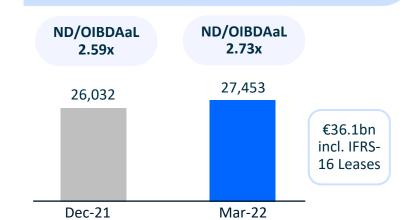
credit facilities

Cash

liquidity

Current liquidity exceeds maturities beyond 2024

Net financial Debt (€m)



ND/OIBDAaL flat, assuming EoP FX OIBDA

Conclusions

Mr. Ángel Vilá

Strong start to the year



Sequential improvement in organic and reported growth across whole Group

Beating inflationary pressure, worst should be behind

FX tailwinds, Brazil and Hispam growing double-digit in € terms

Synergies materialisation in VMO2; sizeable Oi synergies to start flowing through



Good commercial momentum, boosting FTTH; increasing customer relevance and engagement

Targeted CapEx; focused on NGN



Further optionality ahead

Well on track to meet 2022 guidance; 2022 dividend confirmed

Results presentation and Q&A Session



Telefónica's management will host a webcast on

12 May at 10:00 AM (CET), 9:00 AM (BST), and 4:00 AM (EST)



Participants from Telefónica

- Ángel Vilá | COO
- Laura Abasolo I CFCO & Head T. Hispam
- Lutz Schüler | CEO Virgin Media O2

- Eduardo Navarro I Chief Corporate Affairs & Sustainability Officer
- Adrián Zunzunegui | Global Director of Investor Relations

Webcast



- To access the webcast: click here
- The webcast replay will be available on Telefónica IR's website after the event

Q&A Session



 To participate in the Q&A session, please register using the following link to receive the dial in and PIN details. click here.

























For further information, please contact:

Investor Relations

Adrián Zunzunegui (adrian.zunzunegui@telefonica.com) Isabel Beltrán (i.beltran@telefonica.com) Torsten Achtmann (torsten.achtmann@telefonica.com)

Tel. +34 91 482 87 00

ir@telefonica.com

www.telefonica.com/investors

FOLLOW US:









