

## Disclaimer

This document and any related conference call or webcast (including any related Q&A session) may contain forward-looking statements and information (hereinafter, the "Statements") relating to the Telefónica Group (hereinafter, the "Company" or "Telefónica"). These Statements may include financial forecasts and estimates or statements regarding plans, objectives and expectations regarding matters, such as the customer base and its evolution, growth of the different business lines and of the global business, market share, possible acquisitions, divestitures or other transactions, the Company's results and other aspects related to the activity and situation of the Company.

The Statements can be identified, in certain cases, through the use of words such as "forecast", "expectation", "anticipation", "aspiration", "purpose", "belief" "may", "will", "would", "could", "plan", "project" or similar expressions or variations of such expressions. These Statements reflect the current views of Telefónica with respect to future events, do not represent, by their own nature, any guarantee of future fulfilment, and are subject to risks and uncertainties that could cause the final developments and results to materially differ from those expressed or implied by such Statements. These risks and uncertainties include those identified in the documents containing more comprehensive information filed by Telefónica before the different supervisory authorities of the securities markets in which its shares are listed and, in particular, the Spanish National Securities Market Commission (CNMV). They also include risks relating to the effect of the COVID-19 pandemic on Telefónica's business, financial condition, results of operations and/or cash flows.

Except as required by applicable law, Telefónica does not assume any obligation to publicly update the Statements to adapt them to events or circumstances taking place after the date hereof, including changes in the Company's business, changes in its business development strategy or any other circumstances.

This document and any related conference call or webcast (including any related Q&A session) may contain summarised, non-audited or non-GAAP financial information. The information contained herein and therein should therefore be considered as a whole and in conjunction with all the public information regarding the Company available, including any other documents released by the Company that may contain more detailed information. Information related to Alternative Performance Measures (APM) used in this presentation are included in Telefónica's consolidated financial statements and consolidated management report for the year 2020 submitted to the CNMV, in Note 2, page 17 of the .pdf filed. Recipients of this document are invited to read it.

Neither this document nor any related conference call or webcast (including any related Q&A session) nor any of their contents constitute an offer to purchase, sale or exchange any security, or a recommendation or advice regarding any security.

This document and any related conference call or webcast (including any related Q&A session) may include data or references to data provided by third parties. Neither Telefónica, nor any of its administrators, directors or employees, either explicitly or implicitly, guarantees that these contents are exact, accurate, comprehensive or complete, nor are they obliged to keep them updated, nor to correct them in the case that any deficiency, error or omission were to be detected. Moreover, in reproducing these contents by any means, Telefónica may introduce any changes it deems suitable, may omit partially or completely any of the elements of this document, and in case of any deviation between such a version and this one, Telefónica assumes no liability for any discrepancy.



# Q1 21 Results

Mr. Ángel Vilá coo



## A strong start to 2021; improving growth outlook

## Q1 21 highlights

Revenues y-o-y org OIBDA y-o-y org EPS y-o-y org Cash conversion y-o-y org

Customer experience y-o-y

Declined 1.3%

+0.7 p.p. vs. Q4 20

B2B revenues+2.8 p.p. vs. Q4 Robust customer metrics Up +0.3%

+3.1 p.p. vs. Q4 20

Improvement across the board OIBDA margin +0.6 p.p.

€886m net income, +118%

€0.15 EPS +158%

Strong earnings, greater value

OIBDA – Capex margin +0.3 p.p.

FCF x3.0 y-o-y

(ex spectrum payments)
Smart capital allocation

Churn declined 0.3 p.p.

NPS +9 p.p. in core markets

Digital sales +37% in 4 core markets

- ✓ 3<sup>rd</sup> consecutive quarter of sequential improvement in revenue and OIBDA trends; OIBDA and OIBDA-CapEx already growing y-o-y
- ✓ March was the strongest month in Q1, showing y-o-y organic growth in revenues, OIBDA and OIBDA-CapEx
- √ Q1 faced the toughest y-o-y comparison

### Progress on strategy

- ✓ Advancing towards completion of UK JV (preliminary CMA approval) + Telxius Towers; ~€9bn net debt reduction, >€6bn capital gains to be booked in Q2 21E
- ✓ **Hispam**: further improvements to operating model, +2.6 p.p. y-o-y in OIBDA-CapEx margin; Chilean InfraCo operational in H2 21
- ✓ **Strong growth across T. Tech companies**; revenues +25.1% y-o-y
- ✓ T. Infra: regulatory approval of towers sale to ATC most likely in Q2 21; launch of FiBrasil underway; UGG rollout & commercialisation initiated
- ✓ **Streamlined operations**: 79% of processes and 35% of sales digitised in Q1; implementation of Open RAN solutions progressing to plan
- ✓ Strong ESG focus recognised by S&P Global Rating (72 out of 100) and Bloomberg Gender Equality; founding member of European Green Digital Coalition

## Financial performance

Q1 21

€ in millions	Reported	Reported y-o-y	Organic y-o-y	4 core markets y-o-y org.
Revenues	10,340	(9.0%)	(1.3%)	(2.0%)
OIBDA	3,417	(9.1%)	0.3%	0.3%
OIBDA margin	33.0%	(0.0 p.p.)	0.6.p.p.	0.9 p.p.
OIBDA-CapEx (ex-spectrum)	2,079	(8.6%)	0.1%	(2.9%)
(OIBDA-CapEx)/Revenues (ex-spectrum)	20.1%	0.1 p.p.	0.3.p.p.	(0.2 p.p.)
Net Income	886	118.3%		
EPS	0.15	157.8%		
FCF (incl. leases principal payments)	33	(85.8%)		
FCF (ex-spectrum paid)	727	201.4%		
Net Financial Debt (ex-leases)	35,796	(6.4%)		

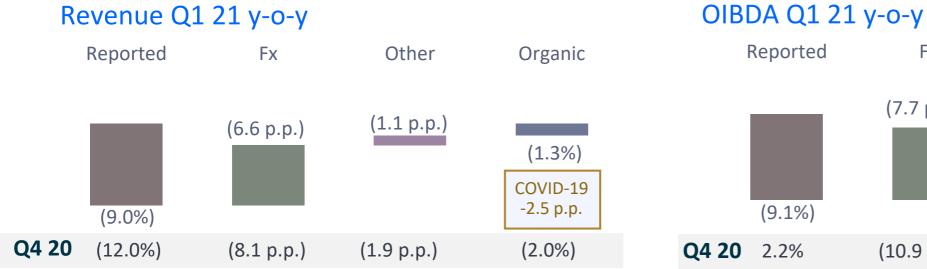
FX and C-19 impacts on reported figures less pronounced than in Q4 20

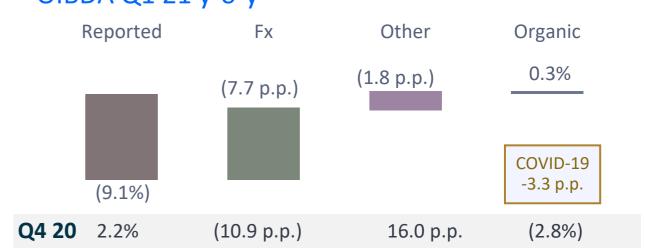
Organic margin expansion on accelerating digitalisation

CapEx stable y-o-y org.;

~ 50% on NGN

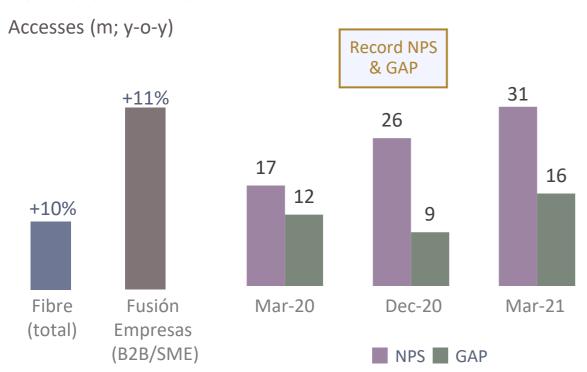
Neutralised FX impact at FCF level





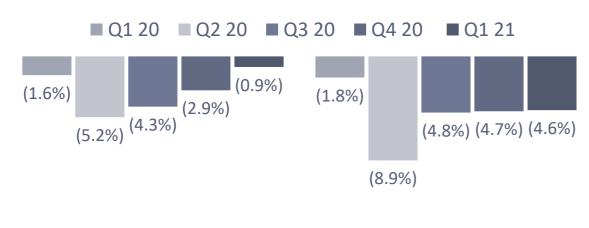
## Spain | Continued recovery in revenue and OIBDA

#### Focus on value



## Key financials

y-o-y organic



Revenues OIBDA

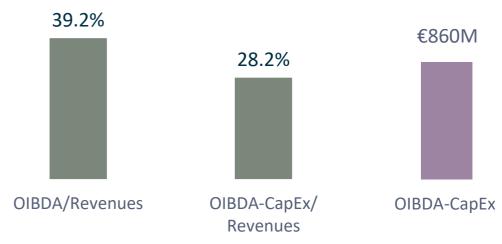
#### **Performance**

- Moving towards a more rational market
  - Q1 trading affected by tariff upgrade and end of promotions
  - New Fusion portfolio to bolster recovery
  - B2B "Fusión Empresas" enhanced with new IT services
- Record customer satisfaction, high value base
  - Superior convergent ARPU €89.7; ARPU GAP increased y-o-y
  - New digital businesses (alarms x4 gross adds y-o-y)
  - Convergent churn under control (1.5%; -0.1 p.p. q-o-q)
- Improved top line (+2.0 p.p.) and OIBDA (+0.1 p.p.) trends q-o-q
  - Record growth in IT sales: +7 p.p. q-o-q
  - Solid wholesale revenues underpinned by LT fibre agreements
- Superior network: 25.7m FTTH premises passed; 80% 5G coverage



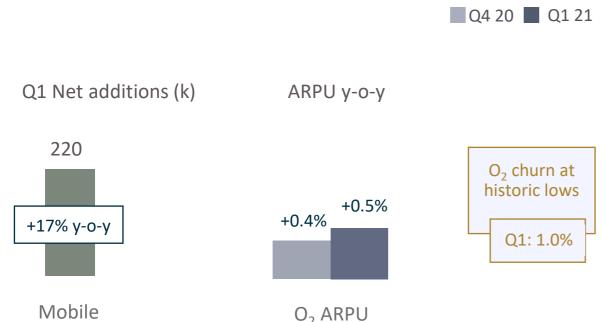
### Profitability and cash generation

Organic margin



## Germany | Solid operational and financial performance

## **Operational KPIs**



(ex-roaming)

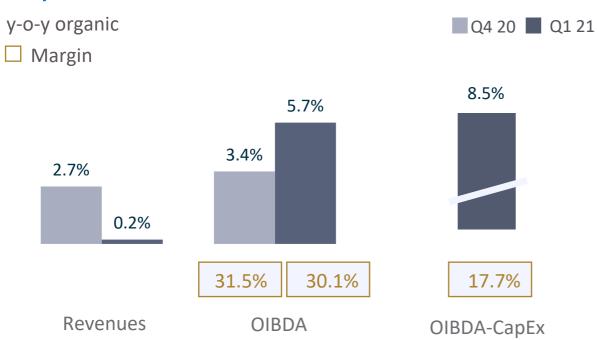
### Key milestones

- Full lockdown during quarter impacted commercial activity and roaming; underlying trends remained fully intact
- Strong trading momentum; good traction of O<sub>2</sub> Free
- 'Good' rating in 'CHIP' magazine fixed network test
- 5G network active in >30 cities
- Responsible Business Plan 2025 launched



### **Key financials**

contract



## Good financial performance

- Revenue reflects COVID headwinds (-€24m negative impact)
- Continued positive momentum in handset revenue growth (+2.3% y-o-y in Q1), driven by strong demand for high value handsets
- OIBDA growth accelerated (Q1 +5.7% y-o-y); effective COVID-19 cost management
- CapEx up 1.8% y-o-y in Q1; with back-end loaded phasing
- OIBDA-CapEx/Revenues +1.4 p.p. y-o-y

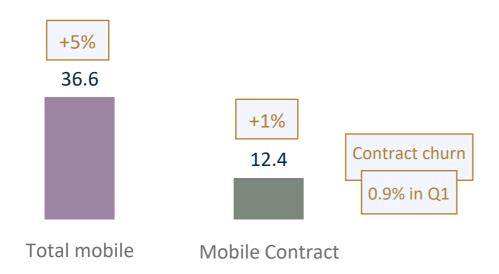
## UK | Record Q1 OIBDA, successful spectrum acquisition

Q4 20 Q1 21

OIBDA-CapEx

## **Operational KPIs**

Accesses, m (y-o-y)



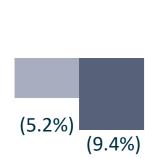
## Operational highlights

- Successful auction outcome, paid considerably lower than European benchmarks for 40 MHz of 3.6 GHz and 20 MHz of 700 MHz FDD, plus agreed a trade to create contiguous block of 80 MHz in the 3.4 GHz -3.8 GHz band
- Market leading NPS and customer loyalty
- 5G coverage expanded; now in 180 towns and cities
- Preliminary CMA approval for JV with Virgin Media received
- Commercial and revenue trends impacted by **lockdown** retail closures

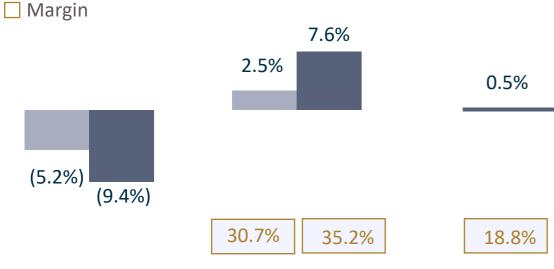


### **Key financials**

y-o-y organic



Revenues



**OIBDA** 

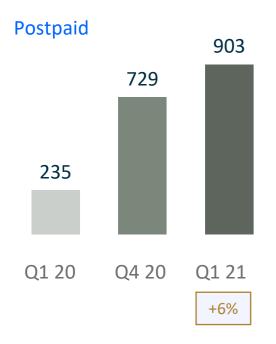
## Financial highlights

- Record Q1 OIBDA, accelerated growth q-o-q; continued cost control and focus on direct trading
- OIBDA margin expansion (+5.6 p.p. y-o-y)
- Q1 CapEx up 17.0% y-o-y; increased network investment
- Improved cash profitability; OIBDA-CapEx margin +1.9 p.p. y-o-y

## Brazil | Outstanding value growth led improvement on financials

## **Operational KPIs**

Net adds ('000)







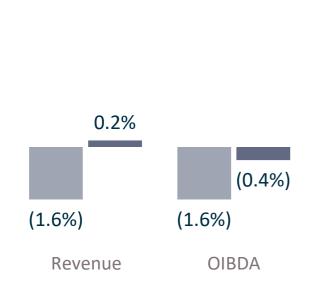
### Key milestones

- Reinforced **mobile leadership** (33.1% MS; +0.1 p.p. y-o-y)
  - Record low contract churn levels (1.1%, -0.5 p.p.)
  - Digital prepaid top-ups +28.8% y-o-y
- Increasing demand for high-quality connectivity
  - Incremental R\$32 FTTH ARPU vs. VDSL
- Building a digital ecosystem: Vivo Money, Vivo Pay, CDF, Dotz



### **Key financials**

y-o-y organic







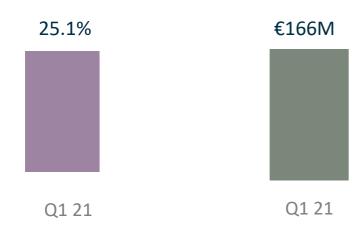
## Good financial performance

- Resuming revenue growth
  - Core businesses (88% of total) +4.7% y-o-y
  - Fixed revenues +6.3 p.p. q-o-q to -1.4%
- Digitalisation & simplification continue to drive savings
- Optimised capital allocation
  - Growth CapEx 69% of total (> fibre; < legacy)</li>
- Q1 21 COVID impacts y-o-y: Revenues -1.2 p.p.; OIBDA -0.3 p.p.
- Vivo's ESG initiatives proved to be essential to accomplish their purpose to "Digitalise to bring closer"

## Tech | Growth acceleration for trusted digitalisation partner

### T. Tech accelerated revenue growth

Q1 (y-o-y)



### T. Cloud & Cyber Tech

Q1 (y-o-y)



- High value Cloud & Cyber Rev.
- Focus on Managed, Professional and Platforms services (high value services)
- Relevant deals in Public Admin and banking sectors
- Reinforced proposition
  - Next Defense, Cloud Garden 2.0

"Very Strong Player in Unified Cloud Communications"

"Very Strong Player in Managed Security"

## Telefónica Tech

- Key assets and partner ecosystem
  - Cloud Hub in Spain, Intelligent SOC with multiple locations
  - Global IoT, in-house AI/Big data
  - >300 partners & agreements with global hyperscalers
- Experienced and trusted digitalisation partner
  - E2E portfolio (consultancy, integration, management)
- Global reach & cross selling, increased demand
  - Targeting >5.5m B2B customers at T. Group
  - Digital transformation, a MUST for B2B

### T. IoT & Big Data Tech

- Revenue growth at IoT connectivity
- Recovey in Industry 4.0, Sustainability, Utilities, Transport & Logistic
- **Key role** for Corporate and Public Admin digitalisation
- Unique "AI of Things" proposition

"A Leader in MQ Managed IoT Connectivity
Services" (for 7<sup>th</sup> time)

**GARTNER** 

## Infra | Top infrastructure portfolio manager

#### **Fibre**

#### ✓ T. Group's FTTH network

- 49.3m owned PPs; +20% y-o-y
- 13.3m connections<sup>1</sup>; +22% y-o-y
- 27% up-take<sup>1</sup>; +0.5 p.p. y-o-y

## **√** UGG (JV 40% T. Infra / 10% T.DE/ 50% Allianz)

- €1.65bn financing (Mar-21); covers liquidity needs for 3yrs
- Rollout & Commercialisation initiated in Mar-21
- c.50,000 km; >2m PPs 6yrs

#### ✓ FiBrasil (25% T. Infra / 25% T.BR/ 50% CDPQ)

- c.5.5m PPs 4yrs (1.6m brownfield PPs from T.BR); EV/OIBDA PF 16.5x
- ✓ InfraCo² (60% KKR/ 40% T.CHL)
  - 3.5m PPs 22E (c.2m brownfield PPs from T. CHL); EV/OIBDA 18.4x
- ✓ Further fibre optionality (Europe & Hispam)

#### **Subsea Cables**

#### **✓** Optionality

#### √ Attractive market

- Mission critical digital assets
- Exponential traffic growth

#### ✓ Premium infrastructure

- State-of-the-art cable portfolio: c.94k Km of subsea fibre
- Unique value proposition: 6 key new systems deployed since 2018
- Best-in-class Tier-1 IP network

#### ✓ High top-line and cash-flow visibility

- Renewed MCAs contracts with TEF OBs
- Large contracted backlog
- c.65% revenues with 3<sup>rd</sup> parties
- ✓ Scalable growth platform

#### **TELXIUS**

#### Towers

#### **TELXIUS**

#### ✓ Sale of towers to ATC

- Record multiple of 30.5x OIBDAaL; €7.7bn; €4.6bn net debt reduction
- Most likely approval in Q2 21
- ✓ CTIL provides optionality in UK

### Data Centres/Edge

- ✓ Crystallising value, strategic & operational flexibility
  - 20% stake in Nabiax after contributing 4 DCs (2 Spain+2 Chile)
- **√** Further optionality

# Q1 21 Results

Ms. Laura Abasolo

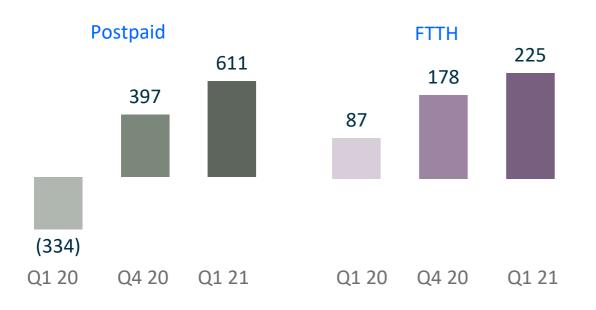
**CFCDO & Head of T. Hispam** 



## Hispam | Reducing exposure without jeopardising growth

## **Operational KPIs**

Net adds ('000)

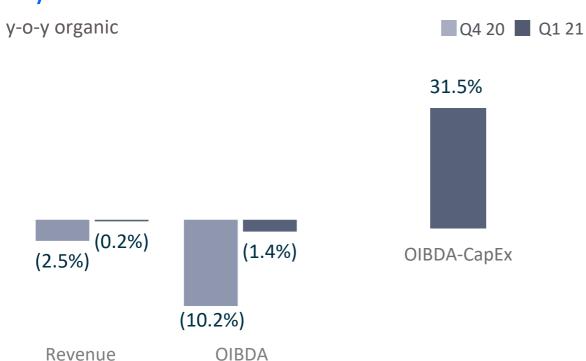


## Key milestones

- Contract net adds +54% q-o-q
- FTTH net adds x3 y-o-y
- 10.4m premises passed with FTTH (+1.4m in LTM)
- Improving customer experience: churn reduced across services
  - Contract churn: -0.6 p.p. y-o-y to 2.0%
  - FTTH churn: -0.7 p.p. y-o-y to 1.7%



## Key financials



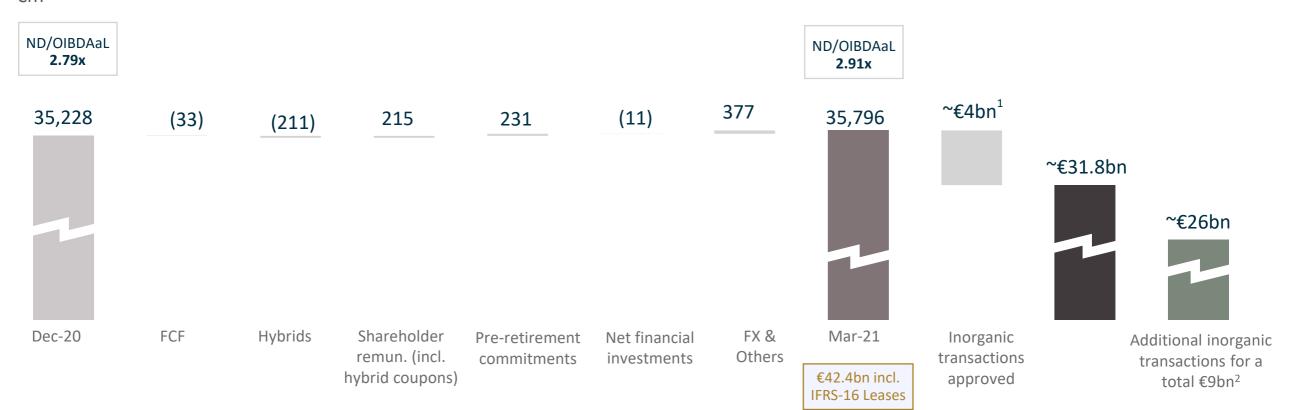
## Good financial performance

- Improved capital structure
  - Aligning local leverage with T. Group levels
- Asset light model
  - Co-investments deals with ATC & ATP / Chile InfraCo
  - 35% of traffic in Mexico already in ATT's network
  - Wholesale satellite business sold
- Reduced capital employed
  - CapEx/Sales: 11%, -4 p.p. vs. Q1 20
- Q1 COVID impacts y-o-y: Revenues -0.4 p.p.; OIBDA -0.8 p.p.

## Continued balance sheet optimisation

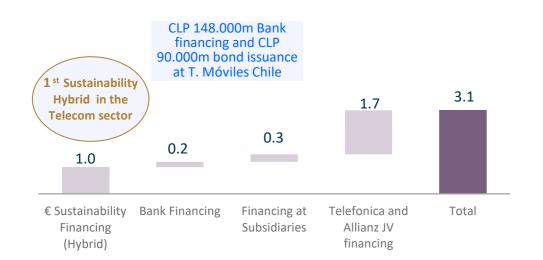
#### **Net Financial Debt**

€m

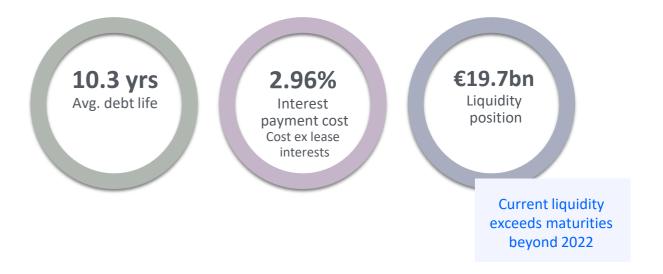


## Sources of long-term financing (2021 YTD)

(€bn)



## **Key Metrics**



- 1. includes net proceeds for Telefónica from the sale of Telxius Towers EU and second tranche of TEF DE towers
- 2. Includes proceeds from the JV in the UK, the sale of Telxius Towers, the disposal of Costa Rica, the sale of stakes in InfraCo Chile and Fibrasil and reduced by payment for the acquisition of Oi assets

## Achieved significant endorsement of ESG commitments

# Alignment with UN Sustainable Development Goals, targeting Net Zero Emissions in our four main markets by 2025

#### **LEADING BY EXAMPLE (SDG 5 & 16)**

Building trust capital with our customers, employees, suppliers and shareholders

- Non-financial objectives for short-term remuneration redefined; weight of Climate Change up to 25% (from 5%) in our overall ESG goals. Maintaining our goals on gender equality, society and customers
- Long-Term Incentive Plan 2021-2026; new ESG objective relating to CO2 emissions, weighted at 10% of the total threshold
- Promotion of gender equality; Bloomberg Gender Equality Index
- **S&P Global Ratings;** Telefónica's sound management of environmental, social and governance risks
- Top global telco in the Ranking Digital Rights 2020



#### **HELPING SOCIETY TO THRIVE (SDG 4 & 8 & 9)**

Economic and social development based on digitalisation

- Issued first sustainability hybrid bond of the sector valued at €1bn, including green and social projects to deploy broadband in rural and remote regions and promoting employability.
- Wayra initiative has driven the creation of more than 10,000 skilled jobs in Europe and Latam

#### **BUILDING A GREENER FUTURE (SDG 13)**

Through digitalisation, we continue to contribute to a more sustainable, circular and decarbonised world

- Founding member of the European Green Digital Coalition; green digital solutions for an innovative, sustainable and resilient economy
- Became one of the first 100 companies to join The Climate Pledge, an initiative to commit to achieving net-zero carbon by 2040
- Certifying our **ECO-Smart seal** which guarantees environmental benefits from our digital solutions



# Conclusion

Mr. Ángel Vilá



## Well on track for 2021 guidance

## 2021 guidance

Financial Targets	2021 guidance	Q1 21
Revenues (y-o-y organic)	"Stabilisation"	(1.3%)
OIBDA (y-o-y organic)	"Stabilisation"	0.3%
CapEx/Sales (ex spectrum)	Back to normalised level up to 15%	13%

Q1 results in line with expectations

### Shareholder remuneration

2021 Dividend	<b>€0.30/Share</b>	
Interim Dec-21	€0.15/sh. (Voluntary Scrip)	
Final Jun-22	€0.15/sh. (Voluntary Scrip)	

### 2021 calendar payments

Jun/21 €0.20/sh. (Voluntary Scrip)

Dec/21 €0.15/sh. (Voluntary Scrip)

1.5% treasury stock cancelled

## Summary

#### Good progress against all our strategic priorities

- Establishing the path to sustainable, profitable growth
- Laying the right foundations to generate top line growth with greater capital efficiency
- Further progress on ESG objectives, increasing our sustainable finance portfolio with a new sustainable hybrid bond

#### Strong start to the year, despite toughest comps and ongoing COVID-19 impact

- Positive quarter-on-quarter momentum in revenues and OIBDA
- Return to growth in key metrics in March (y-o-y organic); Revenues, OIBDA, OIBDA-CapEx
- Trends in FCF and net debt reflect spectrum payments. FCF ex spectrum payments up 201.4% y-o-y
- EPS up 157.8% vs Q1 20

#### Smart capital allocation

- UK spectrum auction completed at 40% below benchmark prices
- ~50% CapEx ex spectrum in the core 4 markets allocated to NGN; CapEx (ex spectrum)/Sales at 13% in Q1 21

#### Further reduction in net debt underway

FCF accretive transformational M&A (to reduce net debt by a further c. €9bn in 2021)

### Firmly on track to meet 2021 financial guidance

## Results presentation and Q&A Session

Telefónica's management will host a webcast on 13th May at 9:30 am (CET), 8:30am (BST), 03:30am (EST)

Participants from Telefónica: Ángel Vilá (COO), Laura Abasolo (CFCDO & Head of T. Hispam), and Adrián Zunzunegui (Global Director of Investor Relations)

#### Webcast

- To access the webcast: click here
- The webcast replay will be available on Telefónica IR's website after the event

#### **Q&A Session**

 To participate in the Q&A session, please register using the following link to receive the dial in and PIN details. <u>click here</u>.



















For further information, please contact:

#### **Investor Relations**

Adrián Zunzunegui (adrian.zunzunegui@telefonica.com) Isabel Beltrán (i.beltran@telefonica.com) Torsten Achtmann (torsten.achtmann@telefonica.com) Tel. +34 91 482 87 00 ir@telefonica.com www.telefonica.com/investors

FOLLOW US:











